

MINDA CORPORATION LIMITED

(Group Corporate Office)

Date: 25.02.2023

The Officer-In-Charge (Listing)
Listing Department
National Stock Exchange of India Ltd.,

Exchange Plaza, Bandra Kurla Complex, Bandra (East),

Mumbai - 400 051 SYMBOL: MINDACORP Head - Listing Operations, BSE Limited, P.J. Towers, Dalal Street, Fort, Mumbai – 400 001

Scrip Code: 538962

<u>Sub:</u> <u>Schedule of Analyst/Institutional Investor meeting intimation under the SEBI (Listing Obligations and Disclosure Requirements), Regulations 2015</u>

Dear Sir,

We would like to inform you that the Company's management had in person interaction with Mahindra Manulife and Dolat Securities on Friday, 24th February 2023.

Presentation shared during the meeting is attached herein.

DELHI

No unpublished price sensitive information (UPSI) is intended to be discussed during the interactions.

This information is submitted to you pursuant to Regulation 30 (6) of the Securities and Exchange Board of India (Listing Obligations and Disclosure Requirements), Regulations, 2015.

This is for your information and record.

Thanking you, Yours faithfully,

For Minda Corporation Limited

Pardeep Mann Company Secretary

Membership No. A13371

MINDA CORPORATION LIMITED (GROUP CORPORATE OFFICE)


CIN: L74899DL1985PLC020401A

D-6-11, Sector 59, Noida – 201301, U.P., India

Tel.: +91-120-4787100 Fax: +91-120-4787201

Registered office: A-15, Ashok Vihar, Phase-I, Delhi-110052

Website: www.sparkminda.com



Investor Presentation

Q3 & 9M FY2023

SPARK MINDA DISRUPT INNOVATE LEAD














February 2023

ontents

SPARK MINDA DISRUPT INNOVATE LEAD

Quarter Updates

- 0 **Company Snapshot**
- Q3 & 9M FY2023 Performance & Updates
- Strategic Pillars of Growth
- ESG, CSR and Awards



SPARK MINDA - Kaleidoscope



Leading Automotive Component Supplier – Since 1958



16,000+ WORKFORCE



PARTNERSHIPS

INR 3,554 crores **REVENUE***



34 PLANTS/OFFICES

14 13 INDIA NORTH INDIA WEST INDIA SOUTH ASFAN



















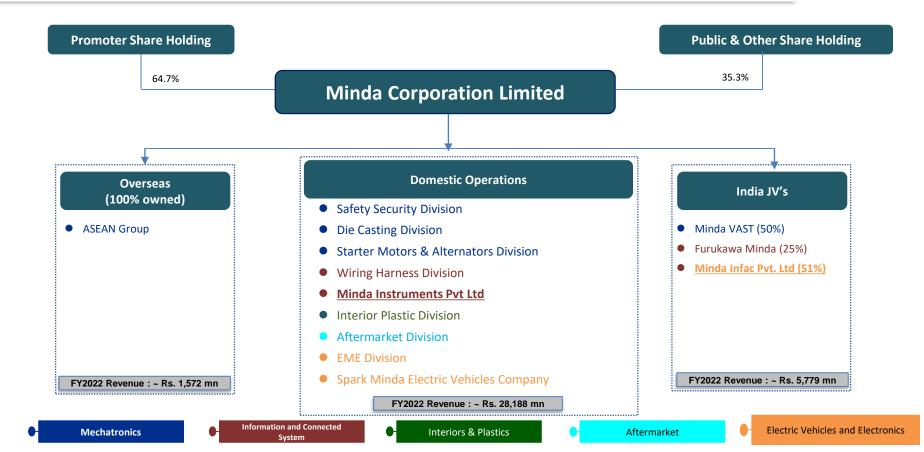


To be a dynamic, innovative and profitable global automotive organization for emerging as the preferred supplier and employer, to create value for all stakeholders.

*Including JVs (FY2022) Earnings Presentation Page 3 of 24

Schematic Representation of Minda Corporation





Global & Domestic Presence



Overseas

- **2** Manufacturing Facilities
- 1 Office

Domestic

- **27** Manufacturing Facilities
- 3 Design Office
- 2 Office
- Manufacturing Facilities
- Head Office Facility
- Design Offices
- Offices



Manufacturing facilities strategically located globally providing support to OEMs

Earnings Presentation Page 5 of 24

Key Products across various Business Verticals







Ignition
Switch Cum
Steering Lock

Keyless
entry



Mechatronics Immobilizer
Handles System



Aluminum Die Compressor
Casting Housing



Alternator Starter Motor

Information & Connected Systems (Business vertical 2)







Clusters





Wiring Harness Steering Roll
Connector





Junction Box



Speed

EGT &

PM / SOOT Sensor

Plastics & Interiors (Business vertical 3)





Air Vent

Cup Holder





-

Louvers





Glove Box Shroud







Oil

Sump

Seat Panel







Cylinder Head

Battery Tray

Aftermarket Business vertical 4)





Spares of BV1 &BV2

Electric Vehicles & Electronics





DC/DC & Chargers





Antenna Products





Telematics

Key Customer



2-3 Wheelers

































Commercial & Off Highway Vehicles











DAIMLER



JEB















VE COMMERCIAL VEHICLES

Passenger Vehicles



FORCE

MS MARIUTI

RENAULT NISSAN















Lithium





Other Market
































































Q3 & 9M FY2023 Performance & Updates



Highlights of Q3 & 9M FY2023 Performance





Continued growth momentum with revenue growth faster than the market growth



Double Digit EBITDA margin for tenth* straight quarters on sequential basis



PAT stood at 52 crores with PAT Margin of 4.9% in Q3 FY23



Secured Marquee order of Wiring Harness for EV platform of a South East Asian OEM



Order Wins across segments with EV constituting 24% of the orders received during 9M FY23



TLA with Loconav for Telematics Software Solutions – becoming complete system provider in Telematics

Consistent and Sustainable Market Beating Profitable Growth





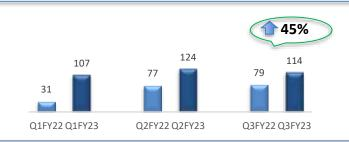


Consistent and
Sustainable
Market Beating
Growth

Faster than Industry growth:
 Quarterly Operating Revenue of Rs.
 1,068 crores with growth of 45% on

Y-o-Y basis

EBITDA Trend



EBITDA Margin 10.7%

 Quarterly Absolute EBITDA of Rs. 114 crores with growth of 45% on Y-o-Y basis

PAT Trend*





Quarterly PAT of Rs. 52 crores with growth of 41% Y-o-Y basis

Indian Automotive Industry Performance – Q3 & 9MFY23





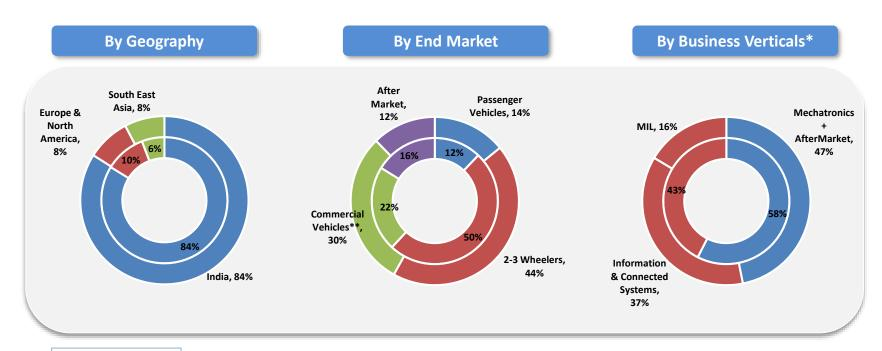
Commentary

- Q3FY23 saw strong demand in PV Segment with new launches, robust festive demand and higher production.
- The weakness in rural demand continues on the back of uneven monsoon, tepid rural sentiments and increased financing cost.
- Industry continues to grapple with supply chain constraints in the semiconductor area
- Moving forward, the industry growth to be led by continued spends on infrastructure, improved fleet utilisation & profitability, a strong order book aided by a slew of new launches, rural demand pickup on the onset of harvesting season and expectation of better realization of Agri produce
- The premiumisation trend in the 2W category is anticipated to continue in the near term.
- Overall Industry growth in Q3 FY23 is 4.6% YoY and for 9M FY23 is 16.3% YoY

We remain cautiously optimistic on the auto industry on the back of strong cues in demand from domestic market while exports remain challenging on the back of ongoing global headwinds and challenges in some export markets.

Revenue Breakdown – 9M FY2023





Notes:

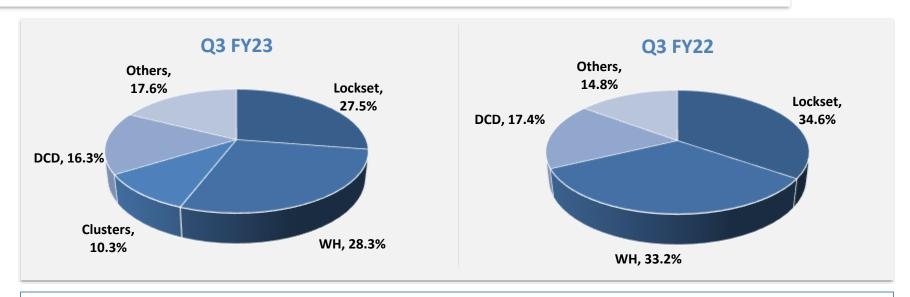
- Outside Ring: 9M FY23
- Inside Ring: 9M FY22

^{*}Note: 9MFY22 is excluding Minda Instruments Limited (MIL)

^{**}Includes off highway and tractors

Division Wise Revenue





- Market Leader in 2W Lockset and Wiring harness business
- Pioneer in Keyless Entry Solutions for 2W, Better control over quality in lockset with our own die casting division
- Moving from mechanical cluster to incorporate latest technology of TFT (digital) cluster, the company is one of the key Players in 2W and CV Segment, of late also gaining traction in PV space. Secured large orders for TFT cluster from key PV OEMs in India
- In Die casting division focus is on Niche Products which are margin accretive

Spark Minda Key Products such as Lockset, Wiring Harness, Cluster are going through Premiumisation

Consolidated Performance – Q3 & 9MFY2023



(Rs. Crores)	Q3FY23	Q3FY22	Y-o-Y (%)	Q2FY23	Q-o-Q (%)	9MFY23	9MFY22	Y-o-Y (%)
Operating Revenue	1,068	738	45%	1,147	(7%)	3,226	2,028	59%
EBITDA	114	79	45%	124	(8%)	345	187	84%
Margin (%)	10.7%	10.7%		10.8%		10.7%	9.2%	
Profit Before Tax (PBT)	72	50	44%	79	(10%)	222	111	100%
Margin (%)	6.7%	6.7%		6.9%		6.9%	5.5%	
Profit After Tax (PAT)*	52	37	41%	58	(10%)	163	83.3	95%
Margin	4.9%	5.0%		5.0%		5.0%	4.1%	

Commentary

Overall Revenue of Rs. 1,068 crores for the Quarter up by 45% YoY (22% YoY without MIL) driven by better than industry performance

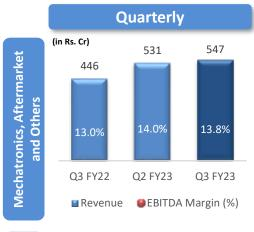
- On Domestic front New Business across segments further aided by new product launches and increase in share of business with existing customers
- Exports are showing signs of revival, we remain cautiously optimistic on the same going forward

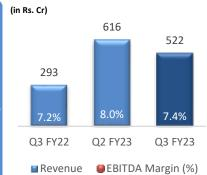
EBITDA margin stood at 10.7% in Q3 FY23:

- Delivered Double Digit Margin on the back of various cost control initiatives and increased efficiencies
- Semiconductor supplies have eased out but long lead time still continues
- Commodities prices after softening in Q2FY23 are again showing rising trend in Q3FY23

Business Verticals Performance – Q3 & 9MFY23







Information & Connected

Systems

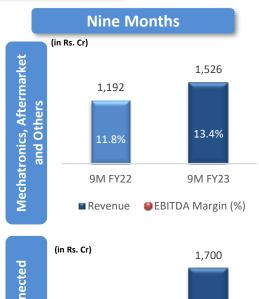
Commentary – Q3 FY23 vs Q3 FY22

Mechatronics and Aftermarket:

- The growth in revenue was supported by strong demand in domestic market, increase in share of business with key customers & new launches
- Exports have risen on QoQ and YoY basis on the back of new orders
- EBITDA margins increased by 80 bps on the back of higher sales and better efficiencies

Information & Connected Systems

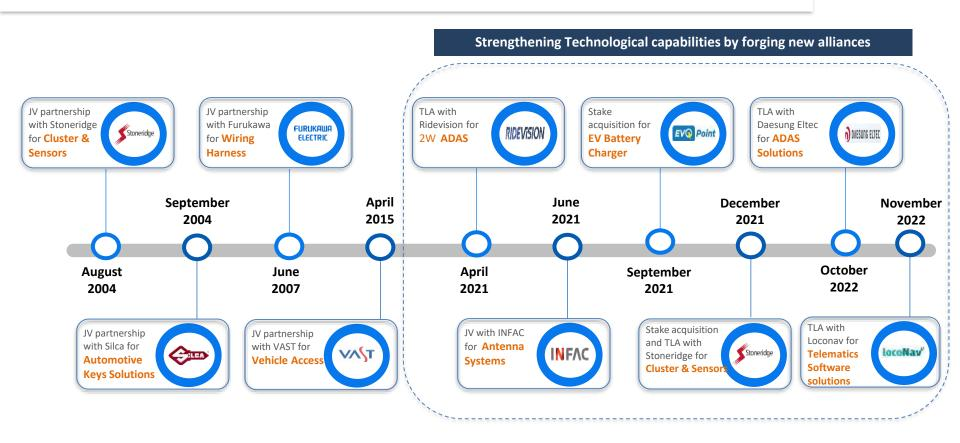
- The growth in revenue was supported by strong demand in domestic market.
- Exports impacted adversely on the back of political disturbances in certain geographies.
- EBITDA margin increased by 20 bps YoY due to better efficiencies despite premium buying of semi conductor





Journey of New Alliances





Earnings Presentation Page 16 of 24

Minda Enters into TLA with Daesung Eltec ADAS









Minda Corporation

Daesung Eltec, Korea





Leaps into becoming a Next Gen ADAS Solutions Provider

Earnings Presentation

Minda Enters into TLA with LocoNav India





TLA (November 2022)



Technology Partner for Telematics Software

About LocoNav

Founded in 2015, LocoNav is an Al-driven full-stack technology company that provides telematics software, subscriptions and telematics devices.

LocoNav Capabilities - Smartest Fleet Tech Services and Solutions Ecosystem

White Labelled Solutions

- ADAS + Driver Rating
- · Fuel Monitoring & On-Board Diagnostics
- 15+ Countries Served

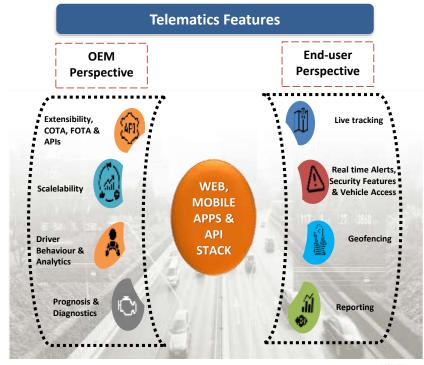
400K+ Assets Under Monitoring

Integrated with 2200+ GPS Hardwares

Strategic Rationale

- Integration of Telematics Software with Spark Minda Telematics devices making us a "Complete Solution Provider"
- Faster Development, Time Tested, Lower Cost
- · Increase in Kit Value of existing customers and access to new customers
- Opportunity to increase Aftermarket business

"Locally Developed Hardware and Software"















With this TLA Minda Corp is now positioned as a complete system provider in Telematics

Earnings Presentation Page 18 of 24

Expanding Manufacturing Footprint



Hosur Plant

Greater Noida

Pune




















Expanding footprint across divisions to come closer to customers

Page 19 of 24 Earnings Presentation



Strategic Pillars of Growth



Strategic Pillars of Growth



Strategic Pillars of Growth



Focus on Enhancing the Core

Safety Security System | Wiring Harness | Instrument Cluster | Die Casting



Innovation and Technology

In House R&D | JV's with Global Players



Electric Vehicle Growth Opportunity

EV Agnostic Products | Increase Content Per Vehicle



Strengthening Passenger Vehicle Offerings

Control Systems | Sensors | Interior Solutions

Outcome

- Transform and become complete solution provider and partner of OEM's
- ✓ Cost leadership in manufacturing and Thought leadership position in Technology
- Premiumization and product innovation in all business segments to drive content per vehicle
- Deliver better than industry growth and continue to improve margin profile

Earnings Presentation Page 21 of 24

Engineering Capabilities



Spark Minda Technical Centre, Pune



350+ Engineers | Embedded Software EMI / EMC Lab, Anechoic Chamber







Accreditation

E&E, WH Connection Systems & digitization





50+ Engineers | WH Design | **E&E** Architecture

100+ Engineers | Digital Clusters

Power Electronics & Vehicle Access





100+ Engineers | Vehicle Access solutions



Total IPs / Patents Filed



~2.0% of annual revenue

R&D Spending



Engineering Headcount

















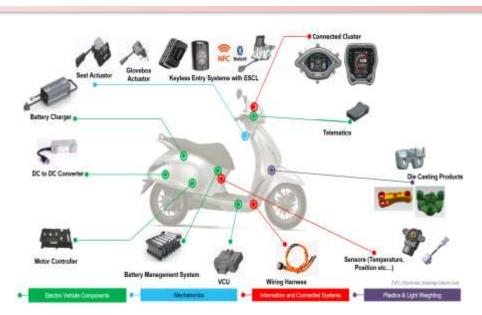


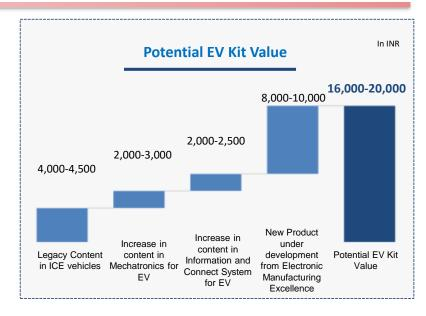
Page 22 of 24 Earnings Presentation

Electric Vehicle: Growth Opportunity



Most of our Products are Electric Vehicle Agnostic







Trends Impacting India & Our Offerings



Global Trends







Autonomous



Shared Mobility



Electrification

Trends Impacting India & Our Offerings

Connectivity & Shared Mobility



Antennas



Telematics



Connected Digital Cluster

Safety



2W ADAS



Airbag Wiring Harness



Cyber Security

Light-weighting



Head





Oil Pan



Battery Tray



Al Die-Casting Parts

Electronification



Keyless Entry Solutions



MFECU/BCM

Immobilizer



Wiring Harness



Emissions

Compressor Housing



Powertrain Sensors

Green Mobility











IC-CPD*



Battery

Charger







Transforming Current Business Lines as per Technology Trends







Wiring Harness & Connectors



Clusters & Sensors



EV Low Power Electronics



Intelligent & Smart



Smart PEPS



Flush Door Systems



Powered Lift Gate System



Cyber Security & E/E Architecture

Electrical Distribution Systems



PDU & BDU



EV HV Wiring Harness





Smart Junction Box EV HV Connection System

Connected & Safe Mobility



Large size TFT & Conn.Clusters



Sensors for Safety, ADAS and EVs



Telematics



ADAS Systems

EV Drive Train



Motor & Motor Controller



Battery Management system




Onboard Chargers DC-DC Converter

Page 25 of 24 Earnings Presentation

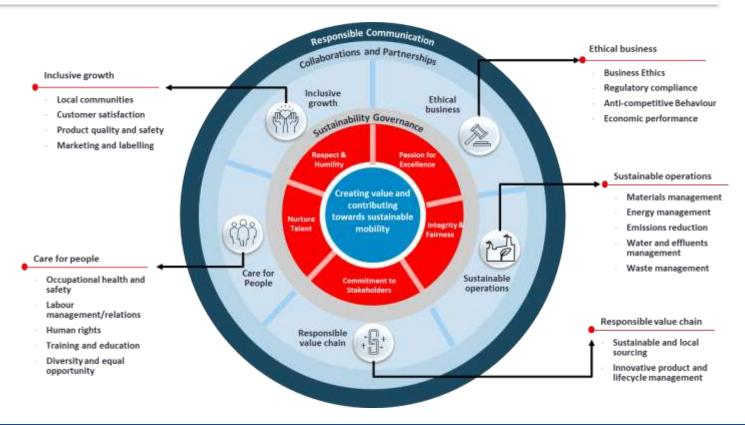
SPARK MINDA DISRUPT INNOVATE LEAD

ESG, CSR and Awards



ESG Sustainability Framework





Driving Long-term Value Creation Through the Integration of Sustainability

Earnings Presentation

Corporate Social Responsibility – Q3 FY2023





Celebration of "White Cane Safety Day" at MCL SSD, Pune



Diwali and Christmas Celebrations
Of Dual Systems Training and Aakarshan Skill
Development Programme student



Community medical health check-up camps organized by Minda Vast SSD Noida & CSR team



Meeting and celebrations with People with Disabilities (PwDs)



Session on Women Safety App launched by Uttarakhand Government at MCL PN



Sessions and activities at Aakarshan Skill
Development Centres



9th National CSR Times Award Winning Programme- Aakarshan Winning Category- Skilling



Various Donation Drives Items- Clothes, footwear, stationery, ration and so on

Earnings Presentation

Awards & Achievement – Q3 FY2023









Mechatronics, Aftermarkets & others division won 38 awards during Q3 FY23







Information & Connected System division won 19 Awards during Q3 FY23 from QCFI

 Won Awards from various forum like QCFI, ACMA, CII & Customer







Total Group awards received in Q3 FY23 is 57

6 Customer Awards

Total 57 External Awards received in 3rd Quarter with 6 customer awards at various forum like QCFI, ACMA & CII

Earnings Presentation Page 29 of 24



This presentation contains statements that contain "forward looking statements" including, but without limitation, statements relating to the implementation of strategic initiatives, and other statements relating to Minda Corporation Limited ("Minda Corp" or the Company) future business developments and economic performance.

While these forward looking statements indicate our assessment and future expectations concerning the development of our business, a number of risks, uncertainties and other unknown factors could cause actual developments and results to differ materially from our expectations.

These factors include, but are not limited to, general market, macro-economic, governmental and regulatory trends, movements in currency exchange and interest rates, competitive pressures, technological developments, changes in the financial conditions of third parties dealing with us, legislative developments, and other key factors that could affect our business and financial performance.

Minda Corp undertakes no obligation to publicly revise any forward looking statements to reflect future / likely events or circumstances.



Corporate Office:

D-6-11, Sector – 59, Noida, Uttar Pradesh - 201301

Tel: +91 120-4442500 • Fax: +91 120 4787201

Registered Office:

A-15, Ashok Vihar, Phase - 1, Delhi - 110 052

INVESTOR RELATIONS CONTACT

Anshul Saxena
Senior VP and Group Head – Strategy and M&A
Minda Corporation Limited
Anshul.saxena@mindacorporation.com
+91 120 444 2513

Pushpa Mani Lead- Investor Relations Minda Corporation Limited pushpa.mani@mindacorporation.com +91 99116 84123